

The Future of Economic Development in Small Communities



Designed by Garry Golden

PDF Copy: garrygolden.com/May19

Start

End

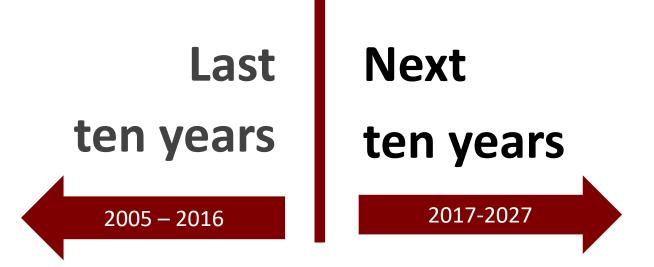


Changes Ahead More or Less?



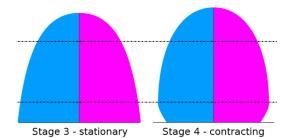
Connected Communities Message to

Workforce



More or Less Change Ahead?



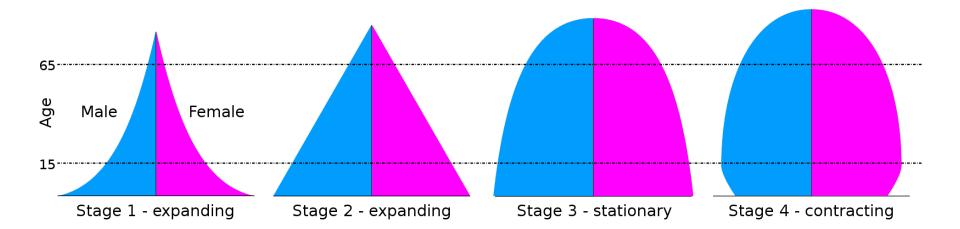


Demographic Destinies



Reinvention of Work + Traditional Industries

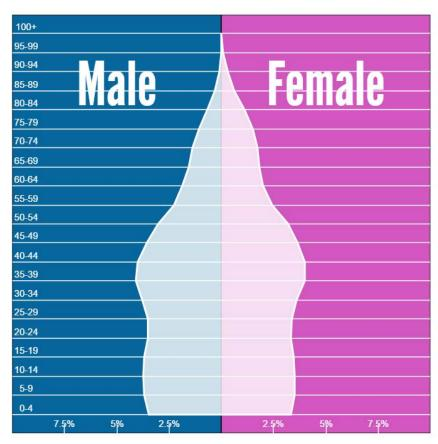
Economies + Demographic Transitions

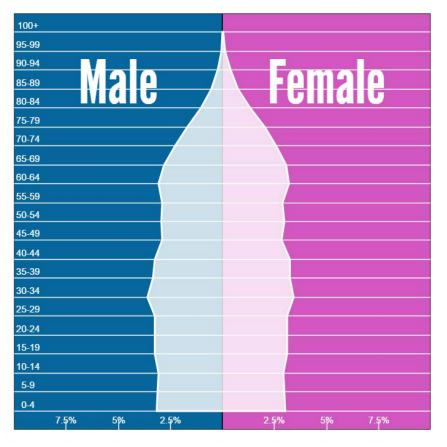


Global Economy + Waning Demographic Dividend

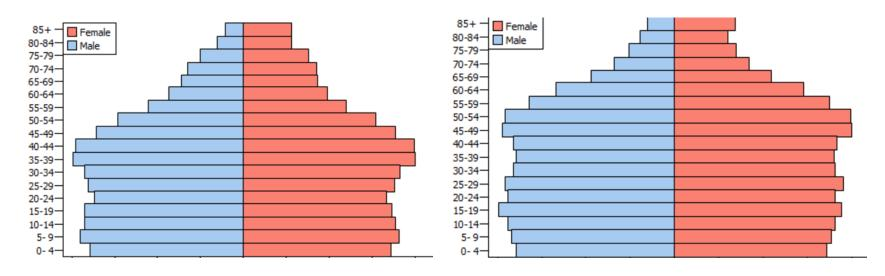
United States of America 2000 Population: 282.895.000

United States of America 2025 Population: 345.084.000







Illinois' *Demographic Destiny – The Big Picture*




Spectrum of Regional Pyramids



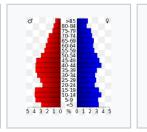
USA Adams County, Illinois age pyramid.svg 8 KB



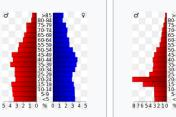
USA Carroll County, Illinois age pyramid.svg 8 KB



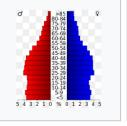
USA Coles County, Illinois age pyramid.svg 9 KB



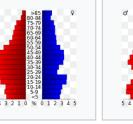
USA Alexander County, Illinois age pyramid.svg 8 KB




USA Cass County, Illinois age pyramid.svg 8 KB



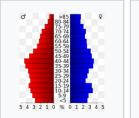
USA Cook County, Illinois age pyramid.svg 9 KB




USA Bond County, Illinois age pyramid.svg 8 KB




USA Champaign County, Illinois age pyramid.svg 9 KB




USA Crawford County, Illinois age pyramid.svg 8 KB




USA Boone County, Illinois age pyramid.svg 8 KB



USA Christian County, Illinois age pyramid.svg 8 KB



USA Cumberland County, Illinois age pyramid.svg 8 KB

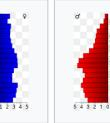



USA Brown County, Illinois age pyramid.svg 9 KB

USA Bureau County, 8 KB




USA Calhoun County, Illinois age pyramid.svg 8 KB






USA Clinton County, Illinois age pyramid.svg 8 KB



USA DeKalb County,

Illinois age pyramid.svg



USA Douglas County, Illinois age pyramid.svg 8 KB

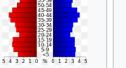


543210 % 012345

Illinois age pyramid.svg

USA Clark County,

8 KB



USA De Witt County, Illinois age pyramid.svg



8 KB

9 KB



What might 'demographics is destiny' mean to your small communities?





Small Communities vs Connected Communities



Reinvention of Work + Traditional Industries

Farming + Agriculture



Craft Culture Social Web + Niche Markets








Craft Culture Future of Additive Manufacturing





Craft Culture Future of Additive Manufacturing



Craft Culture Future of Additive Manufacturing

Dynamics of Transition

- □ Craft + Low-volume Industry
- Localizing Supply Chains
- Business Uptime
 - **On-demand Parts & Replacement**
- Focus on Skills & Training Software and AI-led Design



Healthcare



More or Less Change Ahead?

Changes Ahead More or Less?



Connected Communities T

End


Message to Workforce

How do we Teach Realities of 21st Century Global Economy?



students often have little understanding of how the economy works outside their communities—or, for that matter, of what higher education can (and can't) contribute to employability.

Workforce Skill Sets + Mindsets for the Future



Foundations for an I-shaped Approach

Depth of Subject Expertise

Encouraging Depth of Skills that... Are in demand Looks great on a resume Industry or domain-specific Shows discipline + commitment

Careers Prepared for Uncertainty + Change

Broad set of Skill Sets & Mindsets

Depth of Subject Expertise

Encouraging Breadth of Skills that...

Appeal to organizations hiring *learners* Embraces curiosity amidst uncertainty
 Shows desire to integrate solutions

Small Communities reshaped by T-Shaped Workforce



- Service/Experience Design
- Data Science
- Design Thinking
- Visual Communication
- Ethnography
- New Digital Literacies
- Population Health

- Leadership
- Values / Ethics
- Communication (Storytelling)
- Entrepreneurship
- Behavioral Economics
- Sociology / Demographics
- Design-Manufacturing

PDF + Resources garrygolden.com/May19

garrygolden@gmail.com Two Rs



A weak recovery for small counties

The recovery from the Great Recession has not been as vigorous as the previous two recoveries, especially for counties with fewer than 100,000 residents. There, the number of new businesses decreased dramatically.

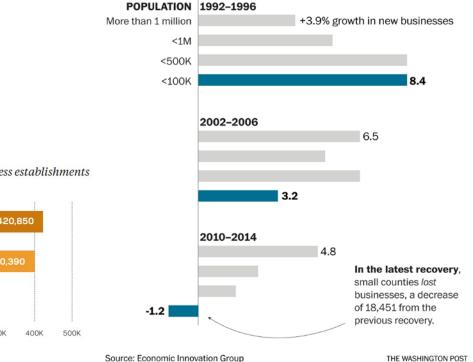
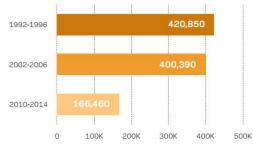


Figure 1. Net change in U.S. business establishments



ECONOMIC

INNOVATION GROUP

Stronger Headwinds